

HSP

Sample 627-071423-010

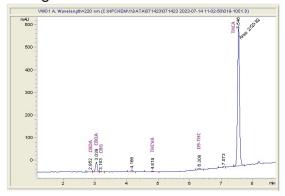
Cereal MIlk

Sample Submitted: 07-14-2023; Report Date: 07-18-2023

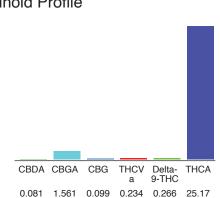
Cereal MIIk

Plant Material: Flower

Chromatogram



Cannabinoid Profile



Cannabinoid Profile by HPLC

0.27%

Delta-9-THC

0.00%

CBD

27.41%

Total Cannabinoids

Cannabinoid	% wt	mg/g
CBDA	0.081	0.81
CBGA	1.561	15.61
CBG	0.099	0.99
THCVa	0.234	2.34
Delta-9-THC	0.266	2.66
THCA	25.17	251.7
Total Cannabinoids	27.41	274.1
Calculated Total THC	22.34	223.40
Calculated CBD Yield	0.07	0.71
Calculated Total THC = Delta-9-THC +	0.877 * THCA	

Calculated Maximum CBD Yield = CBD + 0.877 * CBDA

Marin Analytics, LLC 250 Bel Marin Keys Blvd, Suite D4 Novato, CA 94949

833-321-TEST / info@marinanalytics.com

Sara Biancalana

This sample has been tested by Marin Analytics, LLC using valid testing methodologies and a quality system. Values reported relate only to the sample tested. Marin Analytics, LLC makes no claims as to the efficacy, safety, or other risks associated with any detected or non-detected levels of any compounds reported herein. This Certificate shall not be reproduced except in full without the written approval of Marin Analytics, LLC. Copyright 2023 Marin Analytics, LLC All Rights Reserved.



Quality Assurance Testing CERTIFICATE OF ANALYSIS

DATE ISSUED 01/09/2025

SAMPLE DETAILS

OVERALL BATCH RESULT: PASS



SAMPLE NAME:

THCA - 2659

Concentrate, Product Inhalable

CULTIVATOR / MANUFACTURER

Business Name: License Number:

Address:

DISTRIBUTOR / TESTED FOR

Business Name: License Number:

Address:

SAMPLE DETAIL

Batch Number:

Sample ID: 250107M018 Source Metrc UID:

Date Collected: 01/07/2025 Date Received: 01/08/2025

Batch Size: Sample Size: **Unit Mass:** Serving Size:



Scan QR code to verify authenticity of results.

CANNABINOID ANALYSIS - SUMMARY

Sum of Cannabinoids: 98.988%

Total Cannabinoids: 86.813%

Total THC: 86.598%

Total CBD: ND

Sum of Cannabinoids = Δ^9 -THC + THCa + CBD + CBDa + CBG + CBGa + THCV + THCVa + CBC + CBCa + CBDV + CBDVa + Δ8-THC + CBL + CBN

Total Cannabinoids = $(\Delta^9$ -THC+0.877*THCa+ Δ^8 -THC) +

(CBD+0.877*CBDa) + (CBG+0.877*CBGa) + (THCV+0.877*THCVa) +

(CBC+0.877*CBCa) + (CBDV+0.877*CBDVa) + CBL + CBN

Total THC/CBD is calculated using the following formulas to take into account the loss of a carboxyl group during the decarboxylation step:

Total THC = Δ^9 -THC + (THCa (0.877)) + Δ^8 -THC

Total CBD = CBD + (CBDa (0.877))

SAFETY ANALYSIS - SUMMARY

Pesticides: PASS Residual Solvents: PASS

For quality assurance purposes. Not a Regulatory Compliance Testing Certificate. These results relate only to the sample included on this report. This report shall not be reproduced, except in full, without written approval of the laboratory.

Sample Certification: California Code of Regulations Title 4 Division 19. Department of Cannabis Control Business and Professions Code. Reference: Sections 26100, 26104 and 26110, Business and Professions Code.

Decision Rule: Statements of conformity (e.g. Pass/Fail) to specifications are made in this report without taking measurement uncertainty into account. Where statements of conformity are made in this report, the following decision rules are applied: PASS - Results within limits/specifications, FAIL - Results exceed limits/specifications.

References: limit of detection (LOD), limit of quantification (LOQ), not detected (ND), not tested (NT), $\mu g/g = ppm, \mu g/kg = ppb$

LQC verified by: Michael Pham Job Title: Senior Laboratory Analyst Date: 01/09/2025

Approved by: Josh Wurzer Job Title: Chief Compliance Officer Date: 01/09/2025



Quality Assurance Testing CERTIFICATE OF ANALYSIS

DATE ISSUED 01/09/2025



CANNABINOID TEST RESULTS - 01/08/2025

Tested by high-performance liquid chromatography with diode-array detection (HPLC-DAD). **Method:** QSP 1157 - Analysis of Cannabinoids by HPLC-DAD

TOTAL CANNABINOIDS: 86.813%

Total Cannabinoids (Total THC) + (Total CBD) + (Total CBG) + (Total THCV) + (Total CBC) + (Total CBDV) + CBL + CBN

TOTAL THC: 86.598%Total THC (Δ⁹-THC+0.877*THCa+Δ⁸-THC)

TOTAL CBD: ND
Total CBD (CBD+0.877*CBDa)

TOTAL CBG: ND

Total CBG (CBG+0.877*CBGa)

TOTAL THCV: 0.215% Total THCV (THCV+0.877*THCVa)

TOTAL CBC: ND

Total CBC (CBC+0.877*CBCa)

TOTAL CBDV: ND
Total CBDV (CBDV+0.877*CBDVa)

COMPOUND	LOD/LOQ (mg/g)	MEASUREMENT UNCERTAINTY (mg/g)	RESULT (mg/g)	RESULT (%)
THCa	0.05 / 0.14	±19.749	987.43	98.743
THCVa	0.07 / 0.20	±0.091	2.45	0.245
Δ ⁹ -THC	0.06 / 0.26	N/A	ND	ND
Δ ⁸ -THC	0.1 / 0.4	N/A	ND	ND
THCV	0.1 / 0.2	N/A	ND	ND
CBD	0.07 / 0.29	N/A	ND	ND
CBDa	0.02 / 0.19	N/A	ND	ND
CBDV	0.04 / 0.15	N/A	ND	ND
CBDVa	0.03 / 0.53	N/A	ND	ND
CBG	0.06 / 0.19	N/A	ND	ND
CBGa	0.1 / 0.2	N/A	ND	ND
CBL	0.06 / 0.24	N/A	ND	ND
CBN	0.1 / 0.3	N/A	ND	ND
СВС	0.2 / 0.5	N/A	ND	ND
CBCa	0.07 / 0.28	N/A	ND	ND
SUM OF CAN	NABINOIDS		989.88 mg/g	98.988%

CATEGORY 1 PESTICIDE TEST RESULTS - 01/09/2025 PASS

Pesticide and plant growth regulator analysis utilizing high-performance liquid chromatography-mass spectrometry (HPLC-MS) or gas chromatography-mass spectrometry (GC-MS). *GC-MS utilized where indicated. **Method:** QSP 1212 - Analysis of Pesticides and Mycotoxins by LC-MS or QSP 1213 - Analysis of Pesticides by GC-MS

COMPOUND	LOD/LOQ (µg/g)	ACTION LIMIT (µg/g)	MEASUREMENT UNCERTAINTY (μg/g)	RESULT (μg/g)	RESULT
Aldicarb	0.03 / 0.08	≥LOD	N/A	ND	PASS
Carbofuran	0.02 / 0.05	≥LOD	N/A	ND	PASS
Chlordane*	0.03 / 0.08	≥LOD	N/A	ND	PASS
Chlorfenapyr*	0.03 / 0.10	≥LOD	N/A	ND	PASS
Chlorpyrifos	0.02 / 0.06	≥LOD	N/A	ND	PASS
Coumaphos	0.02 / 0.07	≥LOD	N/A	ND	PASS
Daminozide	0.02 / 0.07	≥LOD	N/A	ND	PASS
Dichlorvos (DDVP)	0.03 / 0.09	≥LOD	N/A	ND	PASS
Dimethoate	0.03 / 0.08	≥LOD	N/A	ND	PASS
Ethoprophos	0.03 / 0.10	≥LOD	N/A	ND	PASS

CATEGORY 1 PESTICIDE TEST RESULTS - 01/09/2025 continued

COMPOUND	LOD/LOQ (µg/g)	ACTION LIMIT (µg/g)	MEASUREMENT UNCERTAINTY (μg/g)	RESULT (µg/g)	RESULT
Etofenprox	0.02 / 0.06	≥LOD	N/A	ND	PASS
Fenoxycarb	0.03/0.08	≥LOD	N/A	ND	PASS
Fipronil	0.03/0.08	≥LOD	N/A	ND	PASS
Imazalil	0.02 / 0.06	≥LOD	N/A	ND	PASS
Methiocarb	0.02 / 0.07	≥LOD	N/A	ND	PASS
Mevinphos	0.03/0.09	≥LOD	N/A	ND	PASS
Paclobutrazol	0.02 / 0.05	≥LOD	N/A	ND	PASS
Parathion-methyl	0.03 / 0.10	≥LOD	N/A	ND	PASS
Propoxur	0.03/0.09	≥LOD	N/A	ND	PASS
Spiroxamine	0.03 / 0.08	≥LOD	N/A	ND	PASS
Thiacloprid	0.03 / 0.10	≥LOD	N/A	ND	PASS

CATEGORY 2 PESTICIDE TEST RESULTS - 01/09/2025 PASS

COMPOUND	LOD/LOQ (µg/g)	ACTION LIMIT (µg/g)	MEASUREMENT UNCERTAINTY (μg/g)	RESULT (μg/g)	RESULT
Abamectin	0.03 / 0.10	0.1	N/A	ND	PASS
Acephate	0.02 / 0.07	0.1	N/A	ND	PASS
Acequinocyl	0.02 / 0.07	0.1	N/A	ND	PASS
Acetamiprid	0.02 / 0.05	0.1	N/A	ND	PASS
Azoxystrobin	0.02 / 0.07	0.1	N/A	ND	PASS
Bifenazate	0.01 / 0.04	0.1	N/A	ND	PASS
Bifenthrin	0.02 / 0.05	3	N/A	ND	PASS
Boscalid	0.03 / 0.09	0.1	N/A	ND	PASS
Captan	0.19 / 0.57	0.7	N/A	ND	PASS
Carbaryl	0.02 / 0.06	0.5	N/A	ND	PASS
Chlorantranilip- role	0.04 / 0.12	10	N/A	ND	PASS
Clofentezine	0.03 / 0.09	0.1	N/A	ND	PASS
Cyfluthrin	0.12 / 0.38	2	N/A	ND	PASS
Cypermethrin	0.11/0.32	1	N/A	ND	PASS
Diazinon	0.02 / 0.05	0.1	N/A	ND	PASS
Dimethomorph	0.03 / 0.09	2	N/A	ND	PASS
Etoxazole	0.02 / 0.06	0.1	N/A	ND	PASS
Fenhexamid	0.03 / 0.09	0.1	N/A	ND	PASS
Fenpyroximate	0.02 / 0.06	0.1	N/A	ND	PASS
Flonicamid	0.03 / 0.10	0.1	N/A	ND	PASS
Fludioxonil	0.03 / 0.10	0.1	N/A	ND	PASS
Hexythiazox	0.02 / 0.07	0.1	N/A	ND	PASS
Imidacloprid	0.04 / 0.11	5	N/A	ND	PASS
Kresoxim-methyl	0.02 / 0.07	0.1	N/A	ND	PASS
Malathion	0.03 / 0.09	0.5	N/A	ND	PASS
Metalaxyl	0.02 / 0.07	2	N/A	ND	PASS

Continued on next page



Quality Assurance Testing

CERTIFICATE OF ANALYSIS



DATE ISSUED 01/09/2025

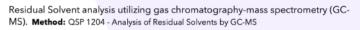
CATEGORY 2 PESTICIDE TEST RESULTS - 01/09/2025 continued

COMPOUND	LOD/LOQ (µg/g)	ACTION LIMIT (µg/g)	MEASUREMENT UNCERTAINTY (μg/g)	RESULT (μg/g)	RESULT
Methomyl	0.03 / 0.10	1	N/A	ND	PASS
Myclobutanil	0.03/0.09	0.1	N/A	ND	PASS
Naled	0.02 / 0.07	0.1	N/A	ND	PASS
Oxamyl	0.04 / 0.11	0.5	N/A	ND	PASS
Pentachloronitro- benzene (Quintozene)*	0.03/0.09	0.1	N/A	ND	PASS
Permethrin	0.04 / 0.12	0.5	N/A	ND	PASS
Phosmet	0.03 / 0.10	0.1	N/A	ND	PASS
Piperonyl Butoxide	0.02 / 0.07	3	N/A	ND	PASS
Prallethrin	0.03/0.08	0.1	N/A	ND	PASS
Propiconazole	0.02 / 0.07	0.1	N/A	ND	PASS
Pyrethrins	0.04 / 0.12	0.5	N/A	ND	PASS
Pyridaben	0.02 / 0.07	0.1	N/A	ND	PASS
Spinetoram	0.02 / 0.07	0.1	N/A	ND	PASS
Spinosad	0.02 / 0.07	0.1	N/A	ND	PASS
Spiromesifen	0.02 / 0.05	0.1	N/A	ND	PASS
Spirotetramat	0.02 / 0.06	0.1	N/A	ND	PASS
Tebuconazole	0.02 / 0.07	0.1	N/A	ND	PASS
Thiamethoxam	0.03 / 0.10	5	N/A	ND	PASS
Trifloxystrobin	0.03 / 0.08	0.1	N/A	ND	PASS

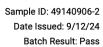
CATEGORY 2 RESIDUAL SOLVENTS TEST RESULTS - 01/08/2025 PASS

COMPOUND	LOD/LOQ (µg/g)	ACTION LIMIT (µg/g)	MEASUREMENT UNCERTAINTY (μg/g)	RESULT (µg/g)	RESULT
2-Propanol (Isopropyl Alcohol)	10/40	5000	N/A	ND	PASS
Acetone	20/50	5000	N/A	ND	PASS
Acetonitrile	2/7	410	N/A	ND	PASS
Ethanol	20/50	5000	N/A	ND	PASS
Ethyl Acetate	20/60	5000	N/A	ND	PASS
Ethyl Ether	20/50	5000	N/A	ND	PASS
Methanol	50/200	3000	N/A	ND	PASS
n-Butane	10/50	5000	±6.1	128	PASS
n-Heptane	20/60	5000	N/A	ND	PASS
n-Hexane	2/5	290	N/A	ND	PASS
n-Pentane	20/50	5000	N/A	ND	PASS
Propane	10/20	5000	N/A	ND	PASS
Toluene	7/21	890	N/A	ND	PASS
Total Xylenes	50 / 160	2170	N/A	ND	PASS

CATEGORY 1 RESIDUAL SOLVENTS TEST RESULTS - 01/08/2025 PASS



COMPOUND	LOD/LOQ (µg/g)	ACTION LIMIT (µg/g)	MEASUREMENT UNCERTAINTY (μg/g)	RESULT (µg/g)	RESULT
1,2-Dichloroethane	0.05 / 0.1	1	N/A	ND	PASS
Benzene	0.03 / 0.09	1	N/A	ND	PASS
Chloroform	0.1 / 0.2	1	N/A	ND	PASS
Dichloromethane (Methylene Chloride)	0.3/0.9	1	N/A	ND	PASS
Ethylene Oxide	0.3 / 0.8	1	N/A	ND	PASS
Trichloroethylene	0.1 / 0.3	1	N/A	ND	PASS





For R&D Use Only - Not a California Compliance Certificate.

D



Total CBD	ND
Total THC	87.34 %
Total Cannabinoids	99.57 %
Analysis Summary	

Analysis Summary

Residual Pesticides	Pass
Residual Solvents & Processing Chemicals	Pass
Mycotoxins	Pass
Heavy Metals	Pass
Microbial Impurities	Pass

Sample Name:

U

Matrix:

Concentrate

Unit Mass:

1 g per unit

Sample ID:

49140906-2

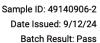
Date Received:

9/6/2024

Approved By: Marie True, M.S. Laboratory Manager

This certificate of analysis is responsible for the tested sample only and is for research and development (R&D) use only. This certificate of analysis shall not be reproduced, except in its entirety, without the written approval of FESA Labs. FESA Labs shall not be liable for any damage that may result from the data contained herein in any way. FESA Labs makes no claim to the efficacy, safety or other risks associated with any detected or non-detected amounts of any substances reported herein. If there are any questions with this report please email info@fesalabs.com. This certificate of analysis is intended only for the use of the party to whom it is addressed and may contain information that is confidential or protected from disclosure under applicable law. If you have received this document in error, please immediately contact us.

References: limit of detection (LOD), limit of quantitation (LOQ), not detected (ND), not tested (NT)





For R&D Use Only - Not a California Compliance Certificate.

Cannabinoid Analysis Complete

LOD (%)	LOQ (%)	Mass (%)	Mass (mg/g)	
0.0035	0.011	ND	ND	
0.0030	0.0090	ND	ND	
0.0038	0.011	ND	ND	
0.0017	0.0052	ND	ND	
0.00080	0.0024	ND	ND	
0.0022	0.0067	ND	ND	
0.0020	0.0059	ND	ND	
0.00070	0.0021	ND	ND	
0.0024	0.0073	99.412	994.124	
		ND	ND	
		87.34	873.442	
		99.57	995.719	
	0.0035 0.0030 0.0038 0.0017 0.00080 0.0022 0.0020	0.0035 0.011 0.0030 0.0090 0.0038 0.011 0.0017 0.0052 0.00080 0.0024 0.0022 0.0067 0.0020 0.0059 0.00070 0.0021	0.0035 0.011 ND 0.0030 0.0090 ND 0.0038 0.011 ND 0.0017 0.0052 ND 0.00080 0.0024 ND 0.0022 0.0067 ND 0.0020 0.0059 ND 0.00070 0.0021 ND 0.0024 0.0073 99.412 ND 87.34	0.0035 0.011 ND ND 0.0030 0.0090 ND ND ND 0.0038 0.011 ND ND 0.0017 0.0052 ND ND ND 0.00080 0.0024 ND ND ND 0.0022 0.0067 ND ND ND 0.0020 0.0059 ND ND ND 0.00070 0.0021 ND ND 0.0024 0.0073 99.412 994.124 ND N

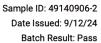
Date Tested: 9/6/2024

Total THC = THCa * 0.877 + d9-THC + d8-THC

Total CBD = CBDa * 0.877 + CBD

Pesticide Analysis Pass

Analyte	LOQ (ppm)	Limit (ppm)	Mass (ppm)	Status	
Abamectin	0.050	0.10	ND	Pass	
cephate	0.050	0.10	ND	Pass	
cequinocyl	0.050	0.10	ND	Pass	
cetamiprid	0.050	0.10	ND	Pass	
ldicarb	0.050	0.00	ND	Pass	
zoxystrobin	0.050	0.10	ND	Pass	
ifenazate	0.050	0.10	ND	Pass	
ifenthrin	0.050	3.00	ND	Pass	
oscalid	0.050	0.10	ND	Pass	
aptan	0.050	0.70	ND	Pass	
arbaryl	0.050	0.50	ND	Pass	
arbofuran	0.050	0.00	ND	Pass	
nlorantraniliprole	0.050	10.00	ND	Pass	
hlordane	0.050	0.00	ND	Pass	
nlorfenapyr	0.050	0.00	ND	Pass	
nlorpyrifos	0.050	0.00	ND	Pass	
ofentezine	0.050	0.10	ND	Pass	
oumaphos	0.050	0.00	ND	Pass	
/fluthrin	0.050	2.00	ND	Pass	
permethrin	0.050	1.00	ND	Pass	
aminozide	0.050	0.00	ND	Pass	
OVP	0.050	0.00	ND	Pass	
azinon	0.050	0.10	ND	Pass	
methoate	0.050	0.00	ND	Pass	
methomorph	0.050	2.00	ND	Pass	
hoprophos	0.050	0.00	ND	Pass	
ofenprox	0.050	0.00	ND	Pass	
oxazole	0.050	0.10	ND	Pass	
enhexamid	0.050	0.10	ND	Pass	
enoxycarb	0.050	0.00	ND	Pass	
enpyroximate	0.050	0.10	ND	Pass	
pronil	0.050	0.00	ND	Pass	
onicamid	0.050	0.10	ND	Pass	
udioxonil	0.050	0.10	ND	Pass	





For R&D Use Only - Not a California Compliance Certificate.

Pesticide Analysis Pass

Analyte	LOQ (ppm)	Limit (ppm)	Mass (ppm)	Status
Hexythiazox	0.050	0.10	ND	Pass
Imazalil	0.050	0.00	ND	Pass
Imidacloprid	0.050	5.00	ND	Pass
Kresoxim Methyl	0.050	0.10	ND	Pass
Malathion	0.050	0.50	ND	Pass
Metalaxyl	0.050	2.00	ND	Pass
Methiocarb	0.050	0.00	ND	Pass
Methomyl	0.050	1.00	ND	Pass
Methyl Parathion	0.050	0.00	ND	Pass
Mevinphos	0.050	0.00	ND	Pass
Myclobutanil	0.050	0.10	ND	Pass
Naled	0.050	0.10	ND	Pass
Oxamyl	0.050	0.50	ND	Pass
Paclobutrazol	0.050	0.00	ND	Pass
Pentachloronitrobenzene	0.050	0.10	ND	Pass
Permethrin	0.050	0.50	ND	Pass
Phosmet	0.050	0.10	ND	Pass
Piperonyl Butoxide	0.050	3.00	ND	Pass
Prallethrin	0.050	0.10	ND	Pass
Propiconazole	0.050	0.10	ND	Pass
Propoxur	0.050	0.00	ND	Pass
Pyrethrins	0.050	0.50	ND	Pass
Pyridaben	0.050	0.10	ND	Pass
Spinetoram	0.050	0.10	ND	Pass
Spinosad	0.050	0.10	ND	Pass
Spiromesifen	0.050	0.10	ND	Pass
Spirotetramat	0.050	0.10	ND	Pass
Spiroxamine	0.050	0.00	ND	Pass
Tebuconazole	0.050	0.10	ND	Pass
Thiacloprid	0.050	0.00	ND	Pass
Thiamethoxam	0.050	5.00	ND	Pass
Trifloxystrobin	0.050	0.10	ND	Pass

Date Tested: 9/12/2024



Certificate of Analysis

For R&D Use Only - Not a California Compliance Certificate.

Residual Solvents Analysis					Pass
Analyte	LOQ (µg/g)	Limit (µg/g)	Mass (µg/g)	Status	
Acetone	100	5000	ND	Pass	
Acetonitrile	100	410	ND	Pass	
Benzene	1	1	ND	Pass	
Butane	100	5000	ND	Pass	
Chloroform	1	1	ND	Pass	
1,2-Dichloroethane	1	1	ND	Pass	
Ethanol	100	5000	ND	Pass	
Ethyl Acetate	100	5000	ND	Pass	
Ethyl Ether	100	5000	ND	Pass	
Ethylene Oxide	1	1	ND	Pass	
Heptane	100	5000	ND	Pass	
n-Hexane	100	290	ND	Pass	
Isopropanol	100	5000	ND	Pass	
Methanol	100	3000	ND	Pass	
Methylene Chloride	1	1	ND	Pass	
Pentane	100	5000	130.05	Pass	
Propane	100	5000	ND	Pass	
Toluene	100	890	ND	Pass	
Trichloroethylene	1	1	ND	Pass	
Xylenes	100	2170	ND	Pass	
Date Tested: 9/9/2024					
Mycotoxins					Pass
Analyte	LOQ (μg/g)	Limit (µg/g)	Mass (µg/g)	Status	
Aflatoxin B1	0.02	0.02	ND	Pass	
Aflatavia DO	0.00	0.00	ND	D	

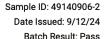
Analyte	LOQ (µg/g)	Limit (µg/g)	Mass (µg/g)	Status
Aflatoxin B1	0.02	0.02	ND	Pass
Aflatoxin B2	0.02	0.02	ND	Pass
Aflatoxin G1	0.02	0.02	ND	Pass
Aflatoxin G2	0.02	0.02	ND	Pass
Ochratoxin A	0.02	0.02	ND	Pass

Date Tested: 9/12/2024

Heavy Metals Analysis	Pass

Analyte	LOQ (μg/g)	Limit (µg/g)	Mass (µg/g)	Status
Arsenic	0.050	0.200	ND	Pass
Cadmium	0.050	0.200	ND	Pass
Lead	0.125	0.500	ND	Pass
Mercury	0.025	0.100	ND	Pass

Date Tested: 9/10/2024





For R&D Use Only - Not a California Compliance Certificate

Microbial Analysis Pass

Test	Result (CFU/g)	Status	
Aspergillus flavus	Absent / 1g	Pass	
Aspergillus fumigatus	Absent / 1g	Pass	
Aspergillus niger	Absent / 1g	Pass	
Aspergillus terreus	Absent / 1g	Pass	
Shiga-toxin producing Escherichia coli	Absent / 1g	Pass	
Salmonella	Absent / 1g	Pass	

Date Tested: 9/11/2024

CFU = Colony Forming Units

Method References: Testing Location

Cannabinoid Profile (UNODC)

FESA Labs - Santa Ana, CA

Official Methods of Analysis, Method 2018.11.AOAC INTERNATIONAL (modified), Lukas Vaclavik, Frantisek Benes, Alex Krmela, Veronika Svobodova, Jana Hajsolva, and Katerina Mastovska, "Quantification of Cannabinoids in Cannabis Dried Plant Materials, Concentrates, and Oils Liquid Chromatography-Diode Array Detection Technique with Optional Mass Spectrometric Detection," First Action Method, Journal of AOAC International, Future Issue

United Nations Office on Drugs and Crime - Recommended methods for identification and analysis of cannabis and cannabis products

Multi-Residue Pesticide Analysis - (AOAC_200701)

FESA Labs - Santa Ana, CA

Official Methods of Analysis, AOAC Official Method 2007.01, Pesticide Residues in Foods by Acetonitrile Extraction and Partitioning with Magnesium Sulfate, AOAC INTERNATIONAL (modified).

CEN Standard Method EN 15662: Food of plant origin - Determination of pesticide residues using GC-MS and/or LC-MS/MS following acetonitrile extraction/partitioning and clean-up by dispersive SPE - QuEChERS method.

Residual Solvents Analysis - 20 compounds (USP_467)

FESA Labs - Santa Ana, CA

USP current revision, Chapter 62.

United States Pharmacopeia, 38nd Rev. - National Formulary 33th Ed., Method <467>, USP Convention, Inc., Rockville, MD (2015) (modified).

Mycotoxins Analysis - 5 compounds (FDA_MYC)

FESA Labs - Santa Ana, CA

Determination of Mycotoxins in Corn, Peanut Butter and Wheat Flour Using Stable Isotope Dilution Assay (SIDA) and Liquid Chromatography-Tandem Mass Spectrometry (LC-MS/MS) (modified).

Heavy Metals Analysis - 4 elements (EPA_200.8)

FESA Labs - Santa Ana, CA

Methods for the Determination of Metals in Environmental Standards - Supplement 1, EPA-600/R-94-111, May 1994.

"Determination of Metals and Trace Elements in Water and Wastes by Inductively Coupled Plasma-Mass Spectrometry", USEPA Method 200.8, Revision 5.1, EMMC Version (modified).

Microbial Analysis - (FDABAM_4A_5_18)

FESA Labs - Santa Ana, CA

U.S. Food and Drug Administration, Bacteriological Analytical Manual, Chapter 4A, Diarrheagenic Escherichia coli; Chapter 5, Salmonella; Chapter 18, Yeasts, Molds and Mycotoxins (modified).

Testing Location: